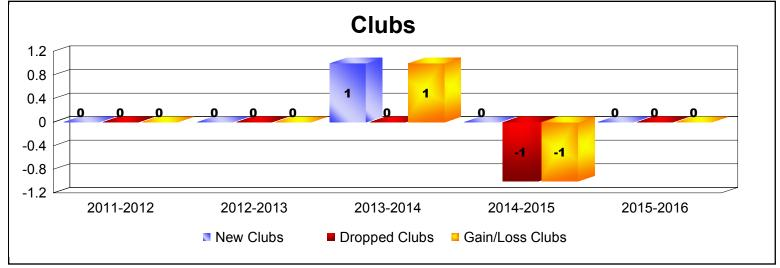
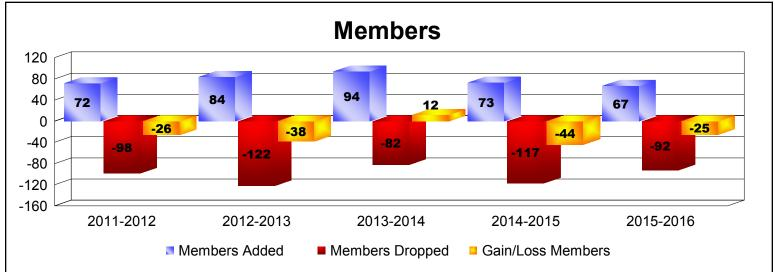
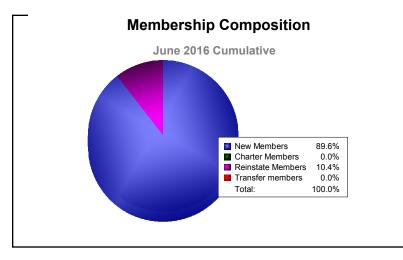
District 24 F

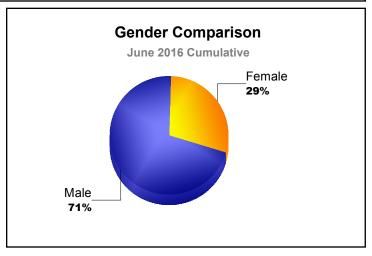
As of June 2016 Cumulative

Year	New Clubs	Dropped Clubs	Gain/ Loss Clubs	New Members	Charter Members	Reinstate Members	Transfer Members	Total Member Added	Total Members Dropped	Gain/ Loss Members
2011-2012	0	0	0	68	0	2	2	72	-98	-26
2012-2013	0	0	0	78	0	6	0	84	-122	-38
2013-2014	1	0	1	69	24	1	0	94	-82	12
2014-2015	0	-1	-1	72	0	1	0	73	-117	-44
2015-2016	0	0	0	60	0	7	0	67	-92	-25
Average	0	0	0	69	5	3	0	78	-102	-24









MBR0065 Page 1 of 1 9/15/2016 10:46:12AM